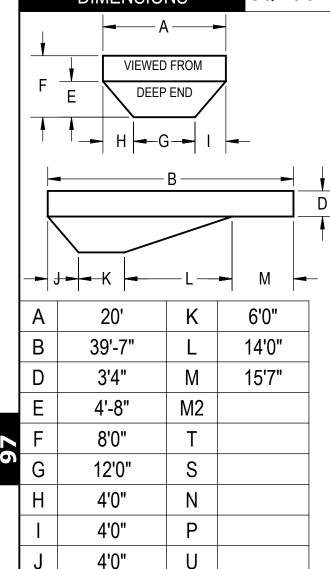
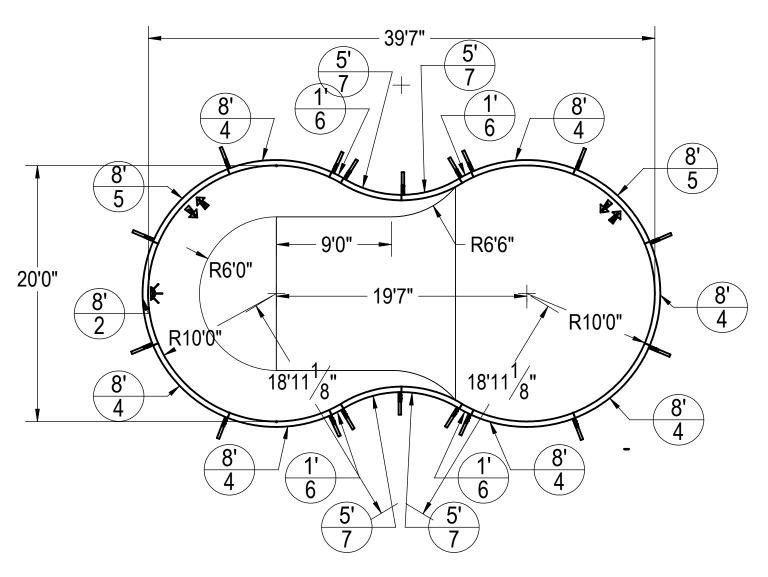
20' X 39'7" FIGURE-8

DIMENSIONS	SQ FOOT	792	PERIMETER	104'	GALLONS	23178





REV.

DESCRIPTION

NOTES:

- THESE ARE FINISHED DIMENSIONS READY FOR THE LINER.
- 2. 3. DIMENSIONS ARE FROM INSIDE POOL PANELS.
- THE IDEAL WATER LEVER SHOULD BE TO THE MIDDLE OF THE SKIMMER OPENING(S)

EXCAVATION NOTES:

- ROUGH EXCAVATION SHOULD BE 2" DEEPER IN EACH INSTANCE. SOIL TO HAVE MINIMUM BEARING CAPACITY OF 2000 PSF. 5.
- LOCATE TOP OF POOL AT LEAST 6" ABOVE THE SURROUNDING LAND 6. FI EVATION.
- SEE "OVER DIG DETAIL" FOR EXCAVATION AROUND POOL. 7.
- FILL VOIDS UNDER BASE OF PANELS AND TAMP WELL. 8.
- BACK FILL WITH NON-EXPANSIVE MATERIAL. 9

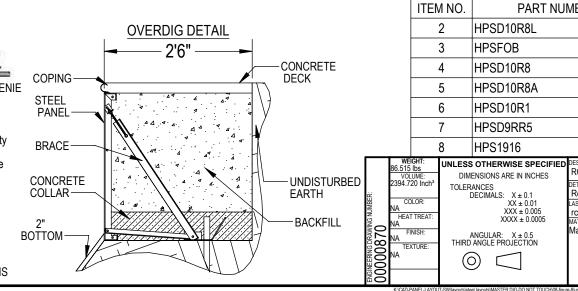
IMPORTANT NOTES:

THIS DOCUMENT IS FOR ILLUSTRATIVE PURPOSES ONLY. THE DEALER OR CONTRACTOR WHO SELLS OR INSTALLS YOUR POOL IS AN INDEPENDENT CONTRACTOR AND IS NOT AN AGENT OF THE MANUFACTURER. THE CONSTRUCTION METHODS ILLUSTRATED HERE ARE SUGGESTIONS AND APPLY ONLY TO NORMAL GROUND CONDITIONS. THERE MAY BE ADDITIONAL PRECAUTIONS AND/OR METHODS OF CONSTRUCTION. PROPER INSTALLATION IS THE RESPONSIBILITY OF THE DEALER/BUILDER/CONTRACTOR.



"NO DIVING" WARNING LABELS MUST BE

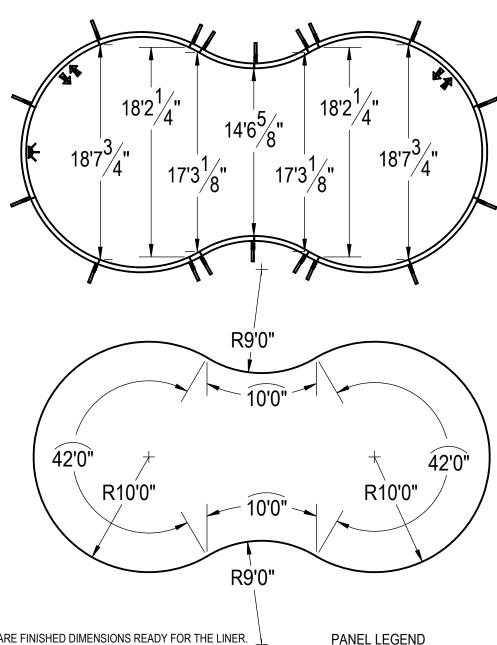
INSTALLED IN NO DIVING AREAS ACCORDING TO ANSI SPECIFICATIONS

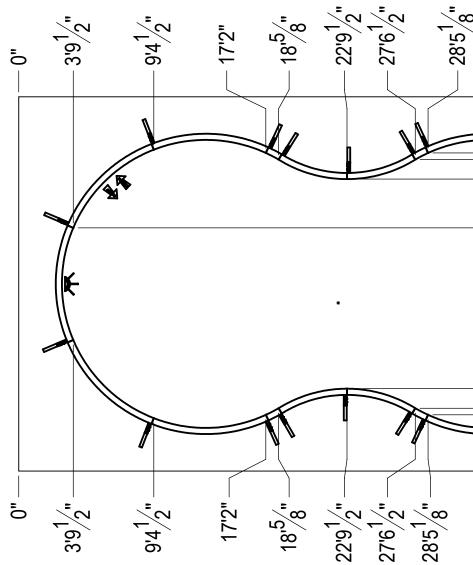


BER		DESCRIPTION	QTY.	
		10'R 8' LIGHT PANEL	1	
		STEEL BRACE	18	
		10'R 8' PLAIN PANEL	7	
	10)'R 8' AQUAGENIE PANEL	2	
		10'R 1' PLAIN PANEL	4	
		9'R 5' REVERSE PANEL		
		BOLT PACK 50 PCS	4	
SIGNED BY: COLBOCH TAILED BY: colboch ST REVISED BY: colboch	DLBOCH 10/17/2012 SAMSON STEEI LED BY: DETAILED DATE: BY HYDRA POOL 8/30/2012 BY HYDRA POOL REVISED BY: LAST REVISED DATE: TITLE: 201 X 2017" ELCLIE			
TERIAL: aterial <not specified=""></not>				
		PART NUMBER: 60401	SCALE: 1:96 SHEET: 1 OF 1	

REVISION HISTORY				
	DATE	STATUS	ECO	BY

20' X 39'7" FIGURE-8





NOTES:

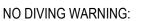
97A

- THESE ARE FINISHED DIMENSIONS READY FOR THE LINER. DIMENSIONS ARE FROM INSIDE POOL PANELS.
- 2. 3.
- THE IDEAL WATER LEVER SHOULD BE TO THE MIDDLE OF THE SKIMMER OPENING(S)
- EXCAVATION NOTES:
- 5.
- ROUGH EXCAVATION SHOULD BE 2" DEEPER IN EACH INSTANCE. SOIL TO HAVE MINIMUM BEARING CAPACITY OF 2000 PSF. LOCATE TOP OF POOL AT LEAST 6" ABOVE THE SURROUNDING LAND 6. ELEVATION.
- SEE "OVER DIG DETAIL" FOR EXCAVATION AROUND POOL. 7.
- 8. FILL VOIDS UNDER BASE OF PANELS AND TAMP WELL.
- BACK FILL WITH NON-EXPANSIVE MATERIAL. 9

IMPORTANT NOTES: THIS DOCUMENT IS FOR ILLUSTRATIVE PURPOSES ONLY. THE DEALER OR CONTRACTOR WHO SELLS OR INSTALLS YOUR POOL IS AN INDEPENDENT CONTRACTOR AND IS NOT AN AGENT OF THE MANUFACTURER. THE CONSTRUCTION METHODS ILLUSTRATED HERE ARE SUGGESTIONS AND APPLY ONLY TO NORMAL GROUND CONDITIONS. THERE MAY BE ADDITIONAL PRECAUTIONS AND/OR METHODS OF CONSTRUCTION. PROPER INSTALLATION IS THE RESPONSIBILITY OF THE DEALER/BUILDER/CONTRACTOR.







ATTENTION DEALER/BUILDER:

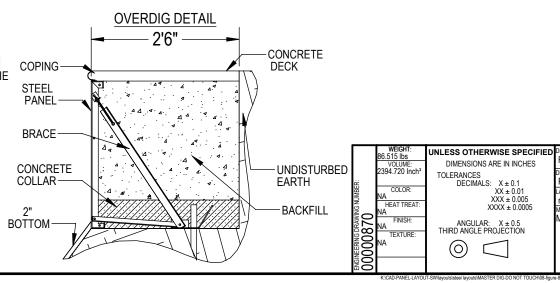
It is your responsibility to ensure the safety package provided is delivered to the pool owner and that the "NO DIVING" labels



are properly installed.

"NO DIVING" WARNING LABELS MUST BE

INSTALLED IN NO DIVING AREAS ACCORDING TO ANSI SPECIFICATIONS



REVI	SION HISTC			
N		DATE	STATUS ECO	BY
8 7	- 36'2 ⁵ /"	- 41'9 ⁵ /"	22'3 22'1 21'7 20'3 16'1 9'1 ¹ 5'8 ⁵ 4'4 ³ 3'10 3'8 ¹	7/" /8
				1/"
			ר /─ 221	/8
			21'7	5/"
	$ \rightarrow $			/8
			20'3	3/" /8
	- 4		16'1	<u>, 3/"</u>
				℃ /4
		//	9'1 [/]	/"
			/ <u>5</u> 5	+ /"
				8
			+//4'4 ³	8
				0 7 /
	/			8
	\checkmark		Ŧ,	, - ,
	Z		3'8 [/]	8
	_ @	- ~ @		
I	36'2 ⁵ /'	11'9 ⁵ /" -	\O"	
	36	41	— 0	
	CREATION DATE:			
ESIGNED BY: RCOLBOCH ETAILED BY:	10/17/2012 DETAILED DATE:		SAMSON STEE	
Rcolboch IST REVISED BY:	8/30/2012 LAST REVISED DA	ATE: TITLE:	BY HYDRA POOL 20' X 39'7" FIGUR	
colboch ^{ATERIAL:} laterial <not speci<="" th=""><th>11/14/2012</th><th></th><th></th><th>\∟-∪</th></not>	11/14/2012			\∟-∪
		PART NUMBER:		SCALE: SIZE:
		TAXT NONDER.	60401	1:96 SHEET: 1 OF 1