
## 18' X 36' DOUBLE ROMAN 2'R

648

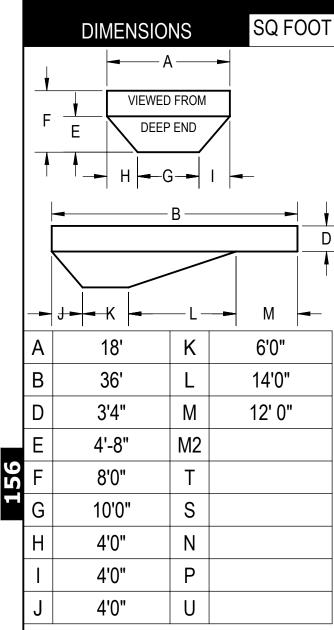
PERIMETER

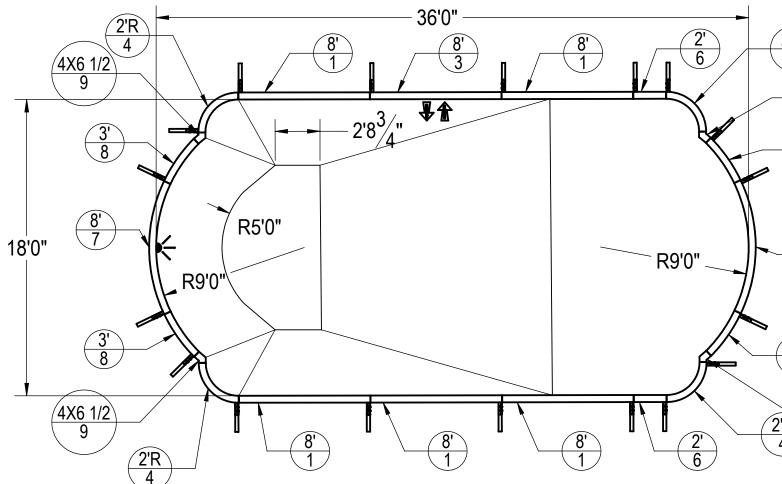
96'1"

GALLONS



REV.





20564



- THESE ARE FINISHED DIMENSIONS READY FOR THE LINER.
- 2. 3. DIMENSIONS ARE FROM INSIDE POOL PANELS.
- THE IDEAL WATER LEVER SHOULD BE TO THE MIDDLE OF THE SKIMMER OPENING(S)

EXCAVATION NOTES:

- ROUGH EXCAVATION SHOULD BE 2" DEEPER IN EACH INSTANCE. SOIL TO HAVE MINIMUM BEARING CAPACITY OF 2000 PSF.
- 5.
- LOCATE TOP OF POOL AT LEAST 6" ABOVE THE SURROUNDING LAND 6. FI EVATION.
- SEE "OVER DIG DETAIL" FOR EXCAVATION AROUND POOL. 7.
- FILL VOIDS UNDER BASE OF PANELS AND TAMP WELL. 8.
- BACK FILL WITH NON-EXPANSIVE MATERIAL. 9

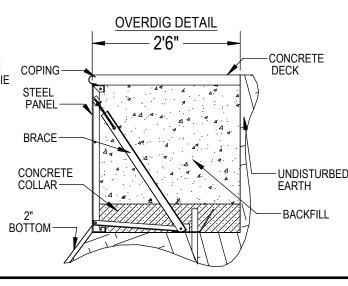
**IMPORTANT NOTES:** 

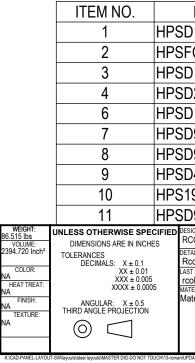
THIS DOCUMENT IS FOR ILLUSTRATIVE PURPOSES ONLY. THE DEALER OR CONTRACTOR WHO SELLS OR INSTALLS YOUR POOL IS AN INDEPENDENT CONTRACTOR AND IS NOT AN AGENT OF THE MANUFACTURER. THE CONSTRUCTION METHODS ILLUSTRATED HERE ARE SUGGESTIONS AND APPLY ONLY TO NORMAL GROUND CONDITIONS. THERE MAY BE ADDITIONAL PRECAUTIONS AND/OR METHODS OF CONSTRUCTION. PROPER INSTALLATION IS THE RESPONSIBILITY OF THE DEALER/BUILDER/CONTRACTOR.



"NO DIVING" WARNING LABELS MUST BE

INSTALLED IN NO DIVING AREAS ACCORDING TO ANSI SPECIFICATIONS





		v				
N REVISIC	N HISTOR	T DATE	STAT	TUS E	CO	BY
	L					
2'R						
4						
4X6 1/2	١					
<u>4X6 1/2</u> 9	)					
3'						
8						
8'						
11						
$\left(\begin{array}{c} 3'\\ 8\end{array}\right)$						
0						
(4X6 1/2)						
$\frac{(4X6 \ 1/2)}{9}$						
<u>2'R</u> 9						
PART NUM	DESCRIPTION			QTY.		
D108P	8' PLAIN PANEL			5		
FOB	STEEL BRACE			18		
D108AG	8' AG PANEL			1		
D2R	2'R PANEL			4		
D102P	2' PLAIN PANEL			2		
D9R8L	9'R 8' LIGHT PANEL			1		
D9R3	9'R 3' PLAIN PANEL			4		
D465230		4"X 6 1/2" 230° PANEL			4	
51916		BOLT PACK 50 PCS			5	
D9R8		<u>9'</u> F	9'R 8' PLAIN PANEL			1
DESIGNED BY: RCOLBOCH	CREATION DATE: 10/17/2012		SA	AMSON	STEEL	
DETAILED BY: Rcolboch	DETAILED DATE: 8/30/2012	BY HYDRA POOLS				
AST REVISED BY: rcolboch	LAST REVISED DATE: 11/16/2012	TITLE:	18" X 36'	DOUBL	E RON	IAN 2'R
MATERIAL: Vaterial <not specified=""></not>						
		PART NUMBER:				SCALE: SIZE:
			608	335		1:96 SHEET: 1 OF 1
UPDATED/60835		1				