18' X 35'9" ROMAN END DEEP 2'R

D

644

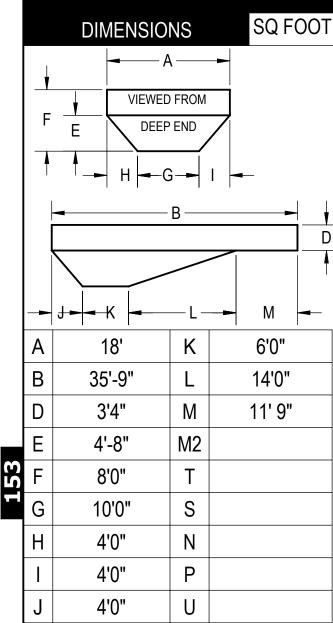
PERIMETER

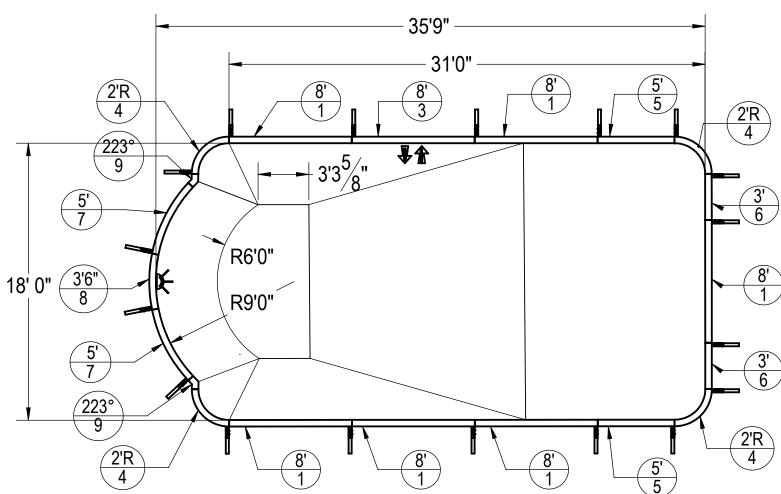
100'1"

GALLONS

DESCRIPTION

REV.





23075

NOTES:

- THESE ARE FINISHED DIMENSIONS READY FOR THE LINER.
- 2. 3. DIMENSIONS ARE FROM INSIDE POOL PANELS.
- THE IDEAL WATER LEVER SHOULD BE TO THE MIDDLE OF THE SKIMMER OPENING(S)

EXCAVATION NÓTES

- ROUGH EXCAVATION SHOULD BE 2" DEEPER IN EACH INSTANCE. SOIL TO HAVE MINIMUM BEARING CAPACITY OF 2000 PSF. 5.
- LOCATE TOP OF POOL AT LEAST 6" ABOVE THE SURROUNDING LAND 6. **FI EVATION**
- SEE "OVER DIG DETAIL" FOR EXCAVATION AROUND POOL. 7.
- FILL VOIDS UNDER BASE OF PANELS AND TAMP WELL. 8.
- BACK FILL WITH NON-EXPANSIVE MATERIAL. 9

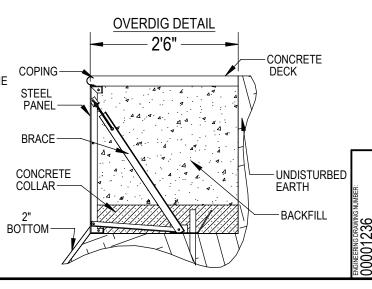
IMPORTANT NOTES:

THIS DOCUMENT IS FOR ILLUSTRATIVE PURPOSES ONLY. THE DEALER OR CONTRACTOR WHO SELLS OR INSTALLS YOUR POOL IS AN INDEPENDENT CONTRACTOR AND IS NOT AN AGENT OF THE MANUFACTURER. THE CONSTRUCTION METHODS ILLUSTRATED HERE ARE SUGGESTIONS AND APPLY ONLY TO NORMAL GROUND CONDITIONS. THERE MAY BE ADDITIONAL PRECAUTIONS AND/OR METHODS OF CONSTRUCTION. PROPER INSTALLATION IS THE RESPONSIBILITY OF THE DEALER/BUILDER/CONTRACTOR.



"NO DIVING" WARNING LABELS MUST BE

INSTALLED IN NO DIVING AREAS ACCORDING TO ANSI SPECIFICATIONS



ITEM NO. 2 3 4 5 6 7 8 9 10 NLESS OTHERWISE SPECIFIED DIMENSIONS ARE IN INCHES TOLERANCES DECIMALS: X ± 0.1 XX ± 0.01 XXX ± 0.005 XXXX ± 0.0005 ANGULAR: X ± 0.5 THIRD ANGLE PROJECTION \bigcirc \subseteq

86.515 lbs VOLUME: 2394.720 Inch

COLOR:

HEAT TREAT

FINISH

TEXTURE:

)				
Λ.				
\rightarrow				
PART NUMBER		DESCRIPTION	QTY.	
HPSD108P		8' PLAIN PANEL	6	
HPSFOB		STEEL BRACE	18	
HPSD108AG		8' AG PANEL	1	
HPSD2R		2'R PANEL	4	
HPSD105P		5' PLAIN PANEL	2	
HPSD103P		3' PLAIN PANEL	2	
HPSD9R5		9'R 5' PLAIN PANEL	2	
HPSD9R36L		9'R 3'6 LIGHT PANEL	1	
HPSD6X6223		6"X6" 223° PANEL	2	
HPS1916		BOLT PACK 50 PCS	4	
SIGNED BY: CREATION DATE: RCOLBOCH 10/17/2012		SAMSON STEEL		
ETAILED BY: Rcolboch	DETAILED DATE: 8/30/2012	BY HYDRA POOLS		
AST REVISED BY: LAST REVISED DAT colboch 11/16/2012 ATERIAL:		18' X 35'9" ROMAN END DEEP 2'R		
laterial <not specified<="" td=""><td>></td><td></td><td></td></not>	>			
			SCALE: SIZE:	
		60805		
UPDATED/60805				

REVISION HISTORY						
	DATE	STATUS	ECO	BY		