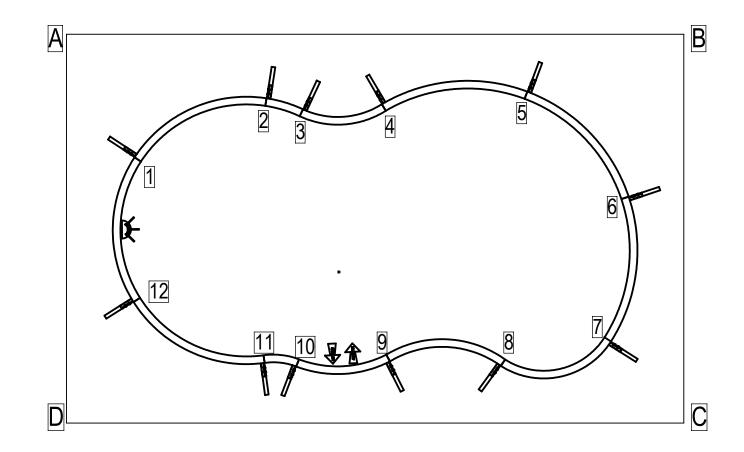


14' X 28'4" MOUNTAIN POND

	Α	В	С	D
1	8'-2 3/8"	30'-11 5/8"	33'-5 5/8"	15'-1 1/4"
2	11'-9"	23'-7"	29'-2"	20'-9 5/8"
3	13'-8 7/8"	21'-9 3/4"	27'-3 5/8"	21'-4 7/8"
4	18'-3"	17'-1"	23'-11 3/4"	24'-9 3/4"
5	25'-8 1/2"	9'-6 1/2"	20'- 3/4"	31'-2 1/8"
6	32'-1 7/8"	9'-9 1/2"	12'-11"	33'-2 7/8"
7	34'-3 3/4"	17'-4 7/8"	6'-5 3/4"	30'-3 1/4"
8	30'-4 1/8"	20'-7 3/8"	10'-6 3/8"	24'-7 1/2"
9	25'-1 7/8"	24'-3 1/2"	16'-11 1/2"	18'-2"
10	22'-2 1/2"	27'-11 3/4"	21'-8"	13'-4 3/4"
11	20'-11 1/8"	29'-4 1/2"	23'-7 3/4"	11'-7"
		1 1 1 1 1 1 1 1 1 1 1 1 1 1 1 1 1 1 1		

A-B	34'-3 1/2"
B-C	21'-7 1/4"
A-C	40'-6 3/8"



DESCRIPTION

REV.

THESE ARE FINISHED DIMENSIONS READY FOR THE LINER.

DIMENSIONS ARE FROM INSIDE POOL PANELS.

THE IDEAL WATER LEVER SHOULD BE TO THE MIDDLE OF THE SKIMMER OPENING(S).

33'-6 7/8"

31'-0"

EXCAVATION NOTES:

15'-2 1/2"

- ROUGH EXCAVATION SHOULD BE 2" DEEPER IN EACH INSTANCE. SOIL TO HAVE MINIMUM BEARING CAPACITY OF 2000 PSF.
- LOCATE TOP OF POOL AT LEAST 6" ABOVE THE SURROUNDING LAND
- SEE "OVER DIG DETAIL" FOR EXCAVATION AROUND POOL. FILL VOIDS UNDER BASE OF PANELS AND TAMP WELL.
- BACK FILL WITH NON-EXPANSIVE MATERIAL.

IMPORTANT NOTES:

THIS DOCUMENT IS FOR ILLUSTRATIVE PURPOSES ONLY. THE DEALER OR CONTRACTOR WHO SELLS OR INSTALLS YOUR POOL IS AN INDEPENDENT CONTRACTOR AND IS NOT AN AGENT OF THE MANUFACTURER. THE CONSTRUCTION METHODS ILLUSTRATED HERE ARE SUGGESTIONS AND APPLY ONLY TO NORMAL GROUND CONDITIONS. THERE MAY BE ADDITIONAL PRECAUTIONS AND/OR METHODS OF CONSTRUCTION. PROPER INSTALLATION IS INSTALLED IN NO DIVING AREAS THE RESPONSIBILITY OF THE DEALER/BUILDER/CONTRACTOR.

PANEL LEGEND

8'- 3/4"

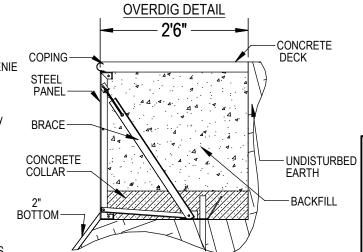
LIGHT SKIMMER AQUAGENIE

NO DIVING WARNING: ATTENTION DEALER/BUILDER: It is your responsibility to ensure the safety

package provided is delivered to the pool owner and that the "NO DIVING" labels are properly installed.

"NO DIVING" WARNING LABELS MUST BE

ACCORDING TO ANSI SPECIFICATIONS



DIMENSIONS ARE IN INCHES **TOLERANCES** COLOR: XXXX ± 0.0005

ANGULAR: X ± 0.5 THIRD ANGLE PROJECTION \odot

RCOLBOCH 10/17/2012 8/30/2012 Rcolboch AST REVISED BY 11/16/2012 Naterial <not specified>

REVISION HISTORY

STATUS

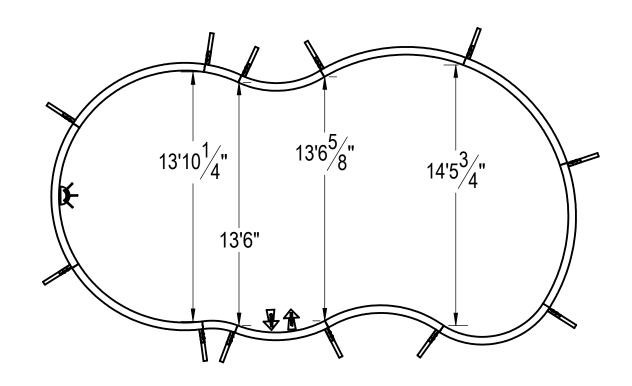
ECO

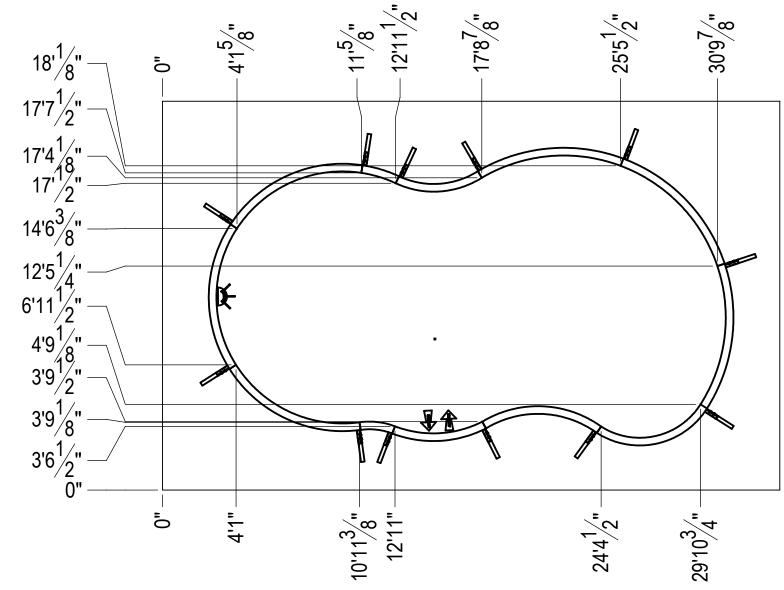
BY

SAMSON STEEL BY HYDRA POOLS

14' X 28'4" MOUNTAIN POND

60980-A





- THESE ARE FINISHED DIMENSIONS READY FOR THE LINER. DIMENSIONS ARE FROM INSIDE POOL PANELS.
- THE IDEAL WATER LEVER SHOULD BE TO THE MIDDLE OF THE SKIMMER OPENING(S)

EXCAVATION NOTES

- ROUGH EXCAVATION SHOULD BE 2" DEEPER IN EACH INSTANCE.
 SOIL TO HAVE MINIMUM BEARING CAPACITY OF 2000 PSF.
 LOCATE TOP OF POOL AT LEAST 6" ABOVE THE SURROUNDING LAND
- SEE "OVER DIG DETAIL" FOR EXCAVATION AROUND POOL.
- FILL VOIDS UNDER BASE OF PANELS AND TAMP WELL.
- BACK FILL WITH NON-EXPANSIVE MATERIAL.

IMPORTANT NOTES:
THIS DOCUMENT IS FOR ILLUSTRATIVE PURPOSES ONLY. THE DEALER OR CONTRACTOR WHO SELLS OR INSTALLS YOUR POOL IS AN INDEPENDENT CONTRACTOR AND IS NOT AN AGENT OF THE MANUFACTURER. THE CONSTRUCTION METHODS ILLUSTRATED HERE ARE SUGGESTIONS AND APPLY ONLY TO NORMAL GROUND CONDITIONS. THERE MAY BE ADDITIONAL PRECAUTIONS AND/OR METHODS OF CONSTRUCTION. PROPER INSTALLATION IS INSTALLED IN NO DIVING AREAS THE RESPONSIBILITY OF THE DEALER/BUILDER/CONTRACTOR.

PANEL LEGEND

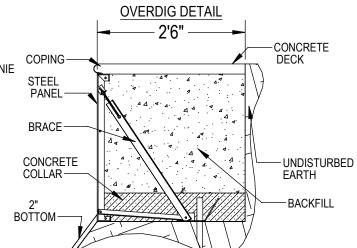
LIGHT SKIMMER AQUAGENIE

NO DIVING WARNING: ATTENTION DEALER/BUILDER: It is your responsibility to ensure the safety

package provided is delivered to the pool owner and that the "NO DIVING" labels are properly installed

"NO DIVING" WARNING LABELS MUST BE

ACCORDING TO ANSI SPECIFICATIONS



	WEIGHT: 86.515 lbs	UNLESS OTHERWISE SPECIFI
	VOLUME:	DIMENSIONS ARE IN INCHES
	2394.720 Inch ³	TOLERANCES
Ė	201.00	DECIMALS: X ± 0.1
VOINDERY.	COLOR:	XX ± 0.01
2 .	HEAT TREAT: NA	XXX ± 0.005 XXXX ± 0.0005
ξ <u>ζ</u> ν	FINISH:	ANGULAR: X + 0.5

 \odot

THIRD ANGLE PROJECTION

DESIGNED BY: RCOLBOCH 10/17/2012 8/30/2012 Rcolboch AST REVISED BY LAST REVISED DATE 11/16/2012 Naterial <not specified>

SAMSON STEEL BY HYDRA POOLS

14' X 28'4" MOUNTAIN POND

60980-B